Overview Guide

Nymi Connected Worker Platform v4.0 2021-03-29

Contents

Preface	
Nymi Connected Worker Platform Environment	4
Nymi Band	
Nymi Band Application	
Nymi Lock Control	
Nymi Enterprise Server	
Nymi Enterprise Server Sub-components	6
Nymi SDK	7
Nymi SDK Components	7
Nymi-Enabled Applications	
Domain Environment	9
Smart Distancing and Contact Tracing	
Contact Tracing Dashboard	
Nymi Enterprise Server Deployment Options	
Nymi Enterprise Server Deployments	
Nymi SDK Component Deployments	

Nymi Documentation	
--------------------	--

Preface

This document is part of the Connected Worker Platform documentation suite.

Purpose

This document provides overview information about the Connected Worker Platform (CWP) solution, such as component overview, deployment options and supporting documentation information.

Audience

This guide provides information to CWP Administrators. An CWP Administrator is the person in the enterprise that manages the Connected Worker Platform for their work place.

Third-party Licenses

This product comprises subject matter which was obtained under an open source licenses. For details about Third-party Licenses, see the *Nymi Third-Party Licenses* document which is included in the release package.

Revision history

The following table outlines the revision history for this document.

Table 1: Revision history

Version	Date	Revision history
4.0	March 29, 2021	Update of this document for the Nymi Connected Worker Platform 1.1 release, Nymi Lock Control, and Smart Distancing and Contact Tracing.
3.0	December 18, 2020	Update of this document for Nymi Enterprise Edition 3.3.0, which includes:correcting typographical errors
2.0	September 18, 2020	Update of this document for the Nymi Enterprise Edition 3.2.0 release.
1.0	April 15, 2020	This guide is reissued due to document version update. There are no content changes since Nymi Enterprise Edition 2.6.0.

Nymi Connected Worker Platform Environment

Nymi's Connected Worker Platform connects people with technology through safe, simple, and secure solutions. The Connected Worker Platform supports numerous use cases and digital systems and converging point solutions into a single offering.

The Connected Worker Platform consists of both hardware and software components. The Nymi Band is a wearable device that allows wireless communication between users and digital systems. Ondevice biometrics ensure the identity of the user while integrated sensors convey information about the individual and their environment. Combined with supporting software, Connected Worker Platform addresses numerous use cases. These include, but are not limited to:

- Smart Distancing and Contact Tracing
- Physical Access
- Passwordless Windows Logon
- Automatic Terminal Locking
- Secure Printing
- Manufacturing Execution System (MES) Signing

The goal of the Connected Worker Platform is to simplify the connection of workers to the digital space found in modern organizations. When the barriers to secure digital work are removed, workers can focus on what they do best.

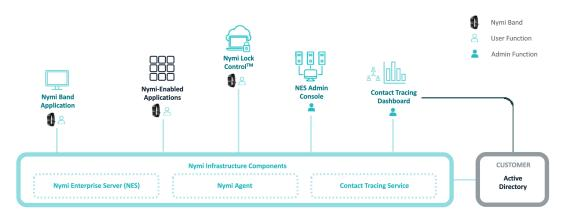


Figure 1: Nymi Connected Worker Platform Core Components

The Connected Worker Platform solution can be used as a stand-alone solution or integrated into thirdparty applications, devices, or services.

Nymi Band

The Connected Worker Platform features the Nymi Band – a wearable that combines multi-factor authentication with embedded sensors. Fingerprint biometrics, ECG liveness detection and on-body detection give strong identity assurance of the individual user. Near-Field Communications (NFC) and Bluetooth Low Energy (BLE) technology are incorporated into the Nymi Band to allow for wireless communication between the user and digital systems. The Nymi Band is IP66 and IP67 rated to ensure it will perform in challenging environments.

The Nymi Band communicates securely with an NEA that is built using the Nymi API over BLE and NFC protocols. The Nymi Band provides persistent authentication through on-body detection technology.

A Nymi Band user taps the Nymi Band against the NFC Reader or, if **BLE Tap Intent** is enabled, the BLED112 adapter (USB dongle) to indicate the intent to perform an operation. For example, a user can tap an authenticated Nymi Band on an NFC Reader that is attached to an user terminal to unlock their session on the machine.

Bluetooth Communication

The Nymi Band uses Bluetooth Low Energy (BLE) to interact with the Nymi Bluetooth Endpoint service. The Nymi Band BLE communication does not rely on Bluetooth security. All security is implemented using strong, standard-based cryptography.

Note:

BLE communication with a Windows terminal requires a BLE radio antenna. The BLE radio antenna is present on a BLE adapter.

Refer to the Nymi Connected Worker Platform NES Deployment Guide for detailed system requirements. Refer to the Nymi Connected Worker Platform Administration Guide for instructions on enabling BLE Tap Intent.

Near Field Communication

The Nymi Band supports a number of features over Near Field Communication (NFC). The Nymi Band also supports the *tap-to-authenticate* use case, in which the NFC Universal Identifier (UID) is transmitted over NFC to identify a Nymi Band, and the authentication is performed securely over BLE.

Nymi Band Application

Nymi Band Application is a Windows desktop application that enables end users to enroll their Nymi Band. Enrollment is the process of associating a new user's identity with a Nymi Band. The Nymi Band Application orchestrates user authentication, Nymi Band authentication, enrollment of fingerprint and other authentication credentials, and provides the necessary information to NES and/or the EAM Console for storage to support subsequent management and operation of Nymi Bands.

During enrollment, it is possible to configure the Nymi Band Application to create a corporate credential authenticator in addition to the fingerprint authenticator. With a corporate credential authenticator, a user can use their corporate username and password to authenticate to the Nymi Band instead of their fingerprint.

Nymi Lock Control

Nymi Lock Control is an application that provides users with the ability to manage access to a terminal, without typing a username and password. Nymi Lock Control verifies user access through Active Directory.

When you install Nymi Lock Control on a user terminal, the following functionality is supported:

- Unlocking or logging into a terminal by tapping an authenticated Nymi Band on an NFC reader that is attached to the terminal.
- Unlocking or logging into a terminal by placing an authenticated Nymi Band within the range of the Bluetooth adapter, and clicking the **Submit** button on the Nymi Credential Provider Login screen.
- Automatically unlocking or logging into a terminal by being placing an authenticated Nymi Band within range of the Bluetooth adapter and tapping their keyboard.
- Locking the user terminal when the authenticated user is not within the Bluetooth range of the terminal or when the user removes their Nymi Band.
- Preventing a user terminal from locking by keeping an authenticated Nymi Band within Bluetooth range.

Note: Nymi Lock Control is a single domain solution and does not support cross-domain access. All terminals must be on the same domain as the Nymi Enterprise Server host.

Nymi Enterprise Server

The Nymi Enterprise Server (NES) is the server component of the Connected Worker Platform and is responsible for the deployment, operations, and management of Nymi Bands and other Nymi software components. Primarily, it enables storage and retrieval of information that is necessary for Nymi Band usage and management. Managing security policies, issuing authentication tokens to Nymienabled Applications (NEAs) and allowing user authentication between Active Directory and the Nymi Band are all functions of NES.

NES can be configured as a single instance or in a multi-server deployment.

NES makes use of Microsoft Internet Information Service (IIS) and Microsoft SQL Server, and is compatible with Microsoft Windows Server 2016 and Microsoft Windows Server 2019. NES has a series of responsibilities:

- Manage the association between the Nymi Band and the corporate credentials
- Manage the enrollment of Nymi components into the ecosystem (for example, registers Nymi Bands, or Nymi-enabled Applications or Nymi Band Application)
- Manage the policies of the Nymi Band ecosystem (for example, when Nymi Bands are required to be authenticated through biometrics)

Nymi Enterprise Server Sub-components

NES manages centralized functionalities that are required for the deployment, operations and management of the Nymi Bands and other Nymi software components. NES has several sub-components that manage different areas of functionality.

Nymi Administration Console: Provides Nymi Band management options and NES security policy configuration.

Enrollment Service: Issues authentication tokens to NEAs by using the Nymi Token Service (NTS).

Authentication Service: Provides authentication functions for enterprise users and machines.

Directory and Policy Service: Allows storage and retrieval of information that is necessary for usage and management of the Nymi Bands and other Nymi software components.

SQL Server: Licensed SQL Server installation is required for production.

IIS Server: NES uses Microsoft Internet Information Service (IIS) to access web services.

Nymi SDK

The Nymi SDK serves two purposes:

- Provides access to the Nymi API which enables developers to create NEAs.
- Provides Nymi Runtime (including the Nymi Agent and Nymi Bluetooth Endpoint) that communicates with Nymi Bands.

Nymi SDK Components

Nymi SDK is composed of the Nymi Runtime and Nymi API (NAPI).

Nymi Runtime

Nymi Runtime—Facilitates communication between an NEA and Nymi Bands. The Nymi Runtime consists of the Nymi Agent and the Nymi Bluetooth Endpoint.

- The Nymi Agent facilitates communication between NEAs and the Nymi Bands, and maintains knowledge of Nymi Band presence and authentication states.
- The Nymi Bluetooth Endpoint is a service that is deployed on individual user terminals to provide local BLE communications with Nymi Bands through the Nymi-provided BLE adapter (USB dongle).

Nymi Agent - Local and Centralized

Install the Nymi Agent in one of the following ways:

Local: Deploy a local Nymi Agent when an NEA that is using the Nymi API C Interface (via the NAPI DLL component) is running locally. In this scenario, the Nymi Agent runs on the same machine as the Nymi Bluetooth Endpoint, the BLE Adapter and the NFC reader).

Centralized: Deploy a centralized Nymi Agent in the following situations:

- When the NEA runs on a different machine from the NBE, BLE adapter, and NFC reader. For example, the NEA may run on a centralized Citrix / RDP server, while the NBE, BLE adapter and NFC reader are on terminals running Citrix / RDP clients.
- When the NEA uses the Nymi API WebSocket Interface.

Nymi API C Interface (NAPI DLL)

The Nymi API (NAPI) DLL provides NEAs access to Nymi Band functionalities by using the Nymi API C Interface. It also manages NEA certificates and allows secure communications with Nymi Bands by using the Nymi Security Protocol.

Nymi API WebSocket Interface

The Nymi API WebSocket Interface provides Nymi developers with a simplified way to utilize the functionality of the Nymi SDK, over a WebSocket connection. The Nymi API WebSocket Interface allows developers to write web applications that access services available from the Connected Worker Platform. You can configure and enable the Nymi API WebSocket Interface in a centralized Nymi Agent environment.

Nymi API for Linux

The Nymi API for Linux provides NEAs access to Nymi Band functionalities by using the Nymi API for Linux. It also manages NEA certificates and allows secure communications with Nymi Bands using the Nymi Security Protocol. Install the Nymi Agent locally (similar to the NBA) or remotely (for example, when the NEA runs on ThinManager).

SDK Documentation and Sample Code

Nymi provides sample code for each SDK. The sample code is included in the SDK package:

- Nymi API C Interface: The sample application is located within the package at: nymi-sdk/C/ sdkSamples/SDK_Sample.
- Nymi API for Linux: The sample application is located within the package at: nymi-sdk/linux/ examples/python.
- Nymi API WebSocket Interface: The sample application is located within the package at: nymi-sdk/webapi/sdkSamples/SDK_Sample.

SDK Documentation

Nymi provides documentation for each interface which provides information about how to use the functionality that is available in the Nymi API that is part of Connected Worker Platform.

Nymi-Enabled Applications

Nymi provides an SDK that allows developers to build Nymi-enabled Application (NEAs). When the NEA is integrated with Connected Worker Platform, the solution can perform tasks such as application login, and electronic signatures.

NEAs can be a web application or native application that makes use of the Nymi Band's security functions.

Domain Environment

The Connected Worker Platform is designed for seamless integration into enterprise Active Directory (AD) environments.

The Connected Worker Platform integration with AD is limited to performing authentication of users and computers, lookup of user status and group membership. The Connected Worker Platform does not write to AD. The Connected Worker Platform integration uses AD for the following purposes:

- For user authentication by the Nymi Band Application, to enable user management of Nymi Bands (e.g., Nymi Band enrollment).
- For user authentication and authorization during access to NES Administrator Console.
- For verification of user status (for example, to determine if a is user account still active in AD) during an assert identity operation.
- For client authentication when the NAPI DLL needs to access NES for privileged operations.

Smart Distancing and Contact Tracing

Nymi offers a smart distancing and contact tracing solution that will allow users to accurately track contact events and encourage social distancing behavior. Smart Distancing and Contact Tracing (SDCT) functionality is enabled through the NES Administrator Console.

From the NES Administrator Console, the CWP Administrator can enable smart distancing reminders for their workplace. When smart distancing reminders are enabled, users with their Nymi Bands are notified when they are in close proximity with each other.

Contact Tracing Dashboard

The Contact Tracing Dashboard is used to visualize and analyze contact tracing data for employees enrolled in the Contact Tracing program.

Contact tracing events logged in each employee's Nymi Band are uploaded to the Contact Tracing Dashboard via the Contact Tracing Collection Agent (CTCA) installed on a user terminal. These events are viewed on the Contact Tracing Dashboard, where they can be analyzed to provide:

- Timely and targeted response for positive diagnosis.
- Timely and reliable contact tracing history.
- Coverage information and trends on social distancing performance.
- Targeted intervention to modify behavior and prevent an outbreak.

Contact Tracing (CT) Services are used to process and store contact tracing data. Contact tracing data is transferred to CT Services through the Contact Tracing Collection Agent (CTCA).

Nymi Enterprise Server Deployment Options

Nymi offers a number of standard configurations. Before you begin deploying the Connected Worker Platform solution, it is important to first determine how Nymi software fits into your environment.

See the following sections for more information:

- Nymi Enterprise Server Deployments for information about single server deployments or deployments using NES and Evidian Access Management (EAM).
- Nymi Software Development Kit Deployments for information about Nymi Software Development Kit deployments.

Nymi Enterprise Server Deployments

The Connected Worker Platform can be deployed in the following configurations:

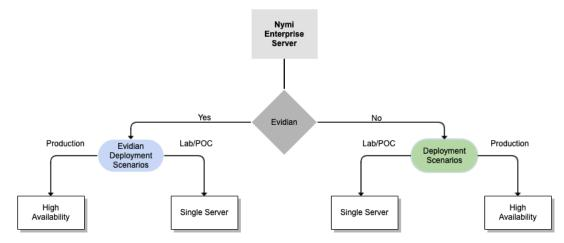


Figure 2: Nymi Enterprise Server Deployments

Deployment Decisions

Table 2: Deployment Options

Deployment Decision	Deployments Details	NymiDocumentation
NES is deployed in an Evidian environment in a lab or proof of concept (POC) environment	A single server deployed in a lab or POC environment	Nymi Connected Worker Platform with Evidian Installation and Configuration Guide

Deployment Decision	Deployments Details	NymiDocumentation
NES is deployed in an Evidian environment in a production environment	Multiple servers configured for High Availability production environment	Nymi Connected Worker Platform with Evidian Installation and Configuration Guide, Nymi Connected Worker Platform NES Deployment Guide
NES is deployed in a lab or proof of concept (POC) environment without Evidian		Nymi Connected Worker Platform NES Deployment Guide
NES is deployed in a production environment without Evidian	Multiple servers configured for High Availability in a production environment	NES Failover High Availability Overview section of the Nymi Connected Worker Platform NES Deployment Guide

NES Single Server with Evidian

The NES Single Server with Evidian deployment provides you with a single sign-on solution. In this environment, the Nymi Band can interact with legacy applications that cannot otherwise be modified. The following software is required:

- Microsoft Windows server with the NES software
- Evidian Access Management (EAM) Controller software

NES with Evidian supporting High Availability

The NES with Evidian supporting High Availability deployment utilizes multiple NES and EAM Controller instances to support high availability for production deployments. This deployment uses a centralized Nymi Agent.

NES Single Server

The NES Single Server is a lightweight deployment that uses a standalone server to provide full Nymi enterprise services to the Nymi Bands and NEAs. Use the Single Server deployment when you're deploying the Connected Worker Platform in a lab or proof-of-concept environment, where high availability is not a concern.

• In this configuration you install NES, SQL Database, and IIS on the same server

NES Supporting High Availability

You can deploy NES in a High Availability (HA) configuration that uses DNS failover. This configuration is useful for maintaining NES availability by deploying multiple servers. When an NES server failure occurs, the DNS switches to a second NES node to avoid prolonged periods of downtime. For details about High Availability support, refer to the Nymi Connected Worker Platform NES Deployment Guide.

Nymi SDK Component Deployments

This section describes the Nymi-supported SDK component deployments.

Nymi offers a number of SDK component deployment configurations that enable you to create NEAs depending upon the configuration of the Nymi solution and your environment.

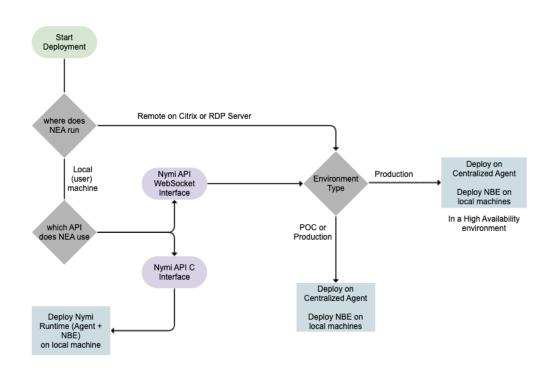


Figure 3: Nymi SDK Deployments

Deployment Decisions

Table 3: SDK Deployment Decisions

Deployments Details	Connected Worker Platform Documentation
On a local user terminal.	Nymi API WebSocket Interface Application and Developer's Guide
Remotely on a Citrix or RDP Server: If the deployment is for a POC or prilot environment, then deploy on a centralized Nymi Agent. Install the Nymi Bluetooth Endpoint on each user terminal.	Nymi API WebSocket Interface Application and Developer's Guide

Deployments Details	Connected Worker Platform Documentation
Remotely on a Citrix or RDP Server: If the deployment is for a production environment, then deploy in a high availability environment with a centralized Nymi Agent. Install the Nymi Bluetooth Endpoint on each user terminal.	Nymi API WebSocket Interface Application and Developer's Guide
Deploy Nymi Runtime (Nymi Agent + Nymi Bluetooth Endpoint) on the user terminal.	Nymi API WebSocket Interface Application and Developer's GuideNymi API for Linux Application and Developer's Guide

Centralized Nymi Agent Deployment

A centralized Nymi Agent deployment in either a single server deployment or with high availability enables developers to use the Nymi API WebSocket Interface to provide the functionality of the Nymi SDK over a WebSocket connection. In the deployment, consider the following information:

- Extend existing Connected Worker Platform deployments by adding web clients that utilize the Nymi API WebSocket Interface Service without requiring re-deployment of any pre-existing Nymi components.
- Install the Nymi Bluetooth Endpoint on the same user terminal that is running the remote client software.
- Configure the NEA to have knowledge of the remote session address, so that it can connect to the Nymi Agent.

Local Nymi Runtime Deployment

Deploy the Nymi Runtime (Nymi Agent and Nymi Bluetooth Endpoint) on a local machine to support the NEA that uses the Nymi API C Interface. Alternatively, use theNymi API C Interface in a NEA that runs on a Citrix or RDP server. This configuration requires a centralized Nymi Agent.

- Nymi Bluetooth Endpoint establishes and secures the bluetooth connection to the Nymi Band.
- Nymi Runtime is installed on the local machine or on any machine where the NEA executes.

Nymi Documentation

Nymi provides a suite of documentation to help you understand concepts, processes and procedures associated with the Connected Worker Platform. Each guide contains information that is specific to a component or group of components included in the Connected Worker Platform. The following information provides a list of guides that are available from Nymi and a short description about the contents of each guide. Each Nymi release may contain all or a subset of the entire documentation set.

• Nymi Connected Worker Platform NES Deployment Guide

This document provides an overview of the components and the steps that are required to deploy the Nymi Enterprise Server (NES). This installation uses the Nymi Token Service to install certificates that enable communication between components. This document also provides information about deploying the Connected Worker Platform in a Citrix or RDP environment.

Nymi Connected Worker Platform Administration Guide

This document provides information about how to use the NES Administrator Console to manage the Connected Worker Platform (CWP) system. This document describes how to set up, use and manage the Nymi BandTM, and how to use the Nymi Band Application. This document also provides instructions on deploying the Nymi Band Application and Nymi Runtime components.

• Nymi API C Interface Application and Developer's Guide

This document provides information about how to use the functionality that is available in the NAPI that is part of the Connected Worker Platform.

• Nymi API WebSocket Interface Application and Developer's Guide

This document provides Nymi developers with an alternative way to utilize the functionality of the Nymi SDK, over a WebSocket connection managed by a web-based or other applications.

• Nymi API for Linux Application and Developer's Guide

This document provides information about how to use the functionality that is available in the NAPI that is part of the Connected Worker Platform.

Connected Worker Platform Release Notes

This document provides supplemental information about the Connected Worker Platform, including new features, limitations, and known issues with the Connected Worker Platform components.

Nymi Connected Worker Platform Troubleshooting Guide

This document provides information about how to troubleshoot issues and the error messages that you might experience with the NES Administrator Console, the Nymi Enterprise Server deployment, the Nymi Band, and the Nymi Band Application.

• Nymi Smart Distancing and Contact Tracing Installation and Configuration Guide

The Nymi Smart Distancing and Contact Tracing Installation and Configuration Guide provides information about installing Smart Distancing and Contact Tracing (SDCT) components and configuration options based on your SDCT and NES deployment.

Copyright ©2021 Nymi Inc. All rights reserved.

Nymi Inc. (Nymi) believes the information in this document is accurate as of its publication date. The information is subject to change without notice.

The information in this document is provided as-is and Nymi makes no representations or warranties of any kind. This document does not provide you with any legal rights to any intellectual property in any Nymi product. You may copy and use this document for your referential purposes.

This software or hardware is developed for general use in a variety of industries and Nymi assumes no liability as a result of their use or application.Nymi, Nymi Band, and other trademarks are the property of Nymi Inc. Other trademarks may be the property of their respective owners.

Published in Canada. Nymi Inc. Toronto, Ontario www.nymi.com